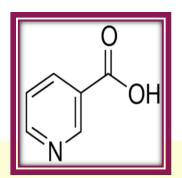
Nicotinic Acid (Niacin) Production from Tobacco Waste. Nicotinic Acid (Vitamin B3) **Manufacturing Business**














Introduction

Niacin (nicotinic acid) is used to prevent and treat niacin deficiency (pellagra). Niacin deficiency may result from certain medical conditions (such as alcohol abuse, malabsorption syndrome, Hartnup disease), poor diet, or long-term use of certain medications (such as isoniazid).





Niacin cannot be directly converted to nicotinamide, but both compounds are precursors of the coenzymes nicotinamide adenine dinucleotide (NAD) and nicotinamide adenine dinucleotide phosphate (NADP) in vivo. NAD converts to NADP by phosphorylation in the presence of the enzyme NAD+ kinase. NADP and NAD are coenzymes for many dehydrogenases, participating in many hydrogen transfer processes. NAD is important in catabolism of fat, carbohydrate, protein, and alcohol, as well as cell signaling and DNA repair, and NADP mostly in anabolism reactions such as fatty acid and cholesterol synthesis.





High energy requirements (brain) or high turnover rate (gut, skin) organs are usually the most susceptible to their deficiency. Although the two are identical in their vitamin activity, nicotinamide does not have the same pharmacological effects (lipid modifying effects) as niacin. Nicotinamide does not reduce cholesterol or cause flushing. As the precursor for NAD and NADP, niacin is also involved in DNA repair.





Market Outlook

The global market for nicotinic acid (Vitamin B3) will grow at a CAGR of 5.2% by 2022. In 2017, the global Niacin market is led by China, capturing about 46.69% of global Niacin production. India is the second-largest region-wise market with 22.66% global production share. Niacin is a one of the water-soluble B vitamins. Niacin is referred as a nicotinic acid and nicotinamide. These two nutrients help to body to convert food into glucose and also help to produce energy. Most of physicians prefer Niacin to treat nervous system and to normalize the psychological function. In addition to this Niacin has been used to fortify grains such as corn and bran breakfast cereals and wheat flour.



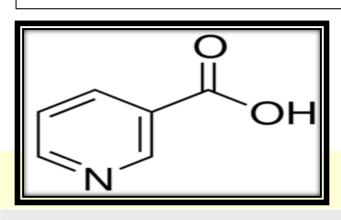
In application, Niacin downstream is wide and recently Niacin has acquired increasing significance in various fields of Feed Additives, Pharmaceuticals and Cosmetics and Food and Beverage. Globally, the Niacin market is mainly driven by growing demand for Feed Additives which accounts for nearly 77.65% of total downstream consumption of Niacin in global. In type, Niacin can be divided into feed grade and Pharmaceutical Grade. Feed grade is the largest type, holding about 93.29% share.

The increasing prevalence of cardiovascular diseases is estimated to serve as one of the major drivers for the nicotinic acid market. Cardiovascular diseases are the number one cause of death all across the world. In 2017, around 31% of global death were due to cardiovascular diseases.



The increase in the occurrence of cardiovascular diseases has increased awareness among consumers. The consumers are taking appropriate measures to maintain a healthy lifestyle. Thus, the demand for cholesterol-reducing ingredients is anticipated to increase in the food and dietary supplement industry.

Thus, nicotinic acid serves as a suitable option as it helps to reduce bad cholesterol, which further reduces the risk of cardiovascular diseases. Also, nicotinic acid is available in liquid as well as powder form which makes it easy for the manufacturers to develop healthy products according to their requirements.





The increase in health-awareness among the consumers is anticipated to have a positive impact on the nicotinic acid market. Consumers are adopting new habits to improve their health. The demand for dietary supplements is increasing among consumers. The consumer prefers the consumption of dietary supplements to fulfill the daily nutritional requirements of the body. Nicotinic acid offers many beneficial properties such as it might prevent help to treat Type 1 Diabetes, increases HDL levels, treats pellagra, etc. The demand for vitamin supplements is increasing.





The niacin market can be segmented based on the basis of application, nutrition type and form. On the basis of application the niacin market can segmented into Pharmaceutical, Personal Care Products, Agricultural, and Live Stock. On the basis of nutrition type the niacin market can be categorized into human nutrition, and animal nutrition. Moreover, the niacin mix market can be segmented on the basis form including liquid and solid form.

Geographically, the global market for niacin market can be segmented into seven regions, namely North America, Latin America, Europe, CIS & Russia, and Asia Pacific excluding Jap The increase in health and fitness trends in the Asia Pacific region is estimated to boosts the sales of nicotinic acid.



The impact of western culture, increase in disposable income, hectic lifestyle, and high youth population is some of the drivers for the increase in the demand for nicotinic acid.

The high youth population and their inclination towards the gym and other fitness activities enhance the requirements of vitamins and proteins. Thus, the manufacturers of the dietary supplement industry are anticipated to develop dietary supplements which contain multivitamins and other essential nutrients that are required by the youth population. Therefore, the demand for nicotinic acid is anticipated to increase in the Asia Pacific region. an, Japan and Middle East & Africa.



Key Players in this Nicotinic Acid (Vitamin B3) market are:

- Aarti Drugs
- Brother Enterprises Holding
- DSM
- Jubilant Life Science
- Lanbo Biotechnology
- Lasons
- Lonza
- Nantong Acetic Acid Chemical
- Red Sun Group
- Resonance Specialties
- Tianjin Zhongrui Pharmaceutical
- Vanetta
- Vertellus



Major Queries/Questions Answered in the Report?

- 1. What is Nicotinic Acid Manufacturing industry?
- 2. How has the Nicotinic Acid Manufacturing industry performed so far and how will it perform in the coming years?
- 3. What is the Project Feasibility of Nicotinic Acid Manufacturing Plant?
- 4. What are the requirements of Working Capital for setting up Nicotinic Acid Manufacturing plant?



- 5. What is the structure of the Nicotinic Acid Manufacturing Business and who are the key/major players?
- 6. What is the total project cost for setting up Nicotinic Acid Manufacturing Business?
- 7. What are the operating costs for setting up Nicotinic Acid Manufacturing plant?
- 8. What are the machinery and equipment requirements for setting up Nicotinic Acid Manufacturing plant?



- 9. Who are the Suppliers and Manufacturers of Plant & Machinery for setting up Nicotinic Acid Manufacturing plant?
- 10. What are the requirements of raw material for setting up Nicotinic Acid Manufacturing plant?
- 11. Who are the Suppliers and Manufacturers of Raw materials for setting up Nicotinic Acid Manufacturing Business?
- 12. What is the Manufacturing Process of Nicotinic Acid?



- 13. What is the total size of land required for setting up Nicotinic Acid Manufacturing plant?
- 14. What will be the income and expenditures for Nicotinic Acid Manufacturing Business?
- 15. What are the Projected Balance Sheets of Nicotinic Acid Manufacturing plant?
- 16. What are the requirement of utilities and overheads for setting up Nicotinic Acid Manufacturing plant?
- 17. What is the Built up Area Requirement and cost for setting up Nicotinic Acid Manufacturing Business?



- 18. What are the Personnel (Manpower) Requirements for setting up Nicotinic Acid Manufacturing Business?
- 19. What are Statistics of Import & Export for Nicotinic Acid?
- 20. What is the time required to break-even of Nicotinic Acid Manufacturing Business?
- 21. What is the Break-Even Analysis of Nicotinic Acid Manufacturing plant?
- 22. What are the Project financials of Nicotinic Acid Manufacturing Business?



- 23. What are the Profitability Ratios of Nicotinic Acid Manufacturing Project?
- 24. What is the Sensitivity Analysis-Price/Volume of Nicotinic Acid Manufacturing plant?
- 25. What are the Projected Pay-Back Period and IRR of Nicotinic Acid Manufacturing plant?
- 26. What is the Process Flow Sheet Diagram of Nicotinic Acid Manufacturing project?



- 27. What are the Market Opportunities for setting up Nicotinic Acid Manufacturing plant?
- 28. What is the Market Study and Assessment for setting up Nicotinic Acid Manufacturing Business?
- 29. What is the Plant Layout for setting up Nicotinic Acid Manufacturing Business?



Table of Contents of the Project Report



Our Detailed Project Report contains

- Introduction
- Properties
- Uses & Applications
- List of Plant & Machineries
- Miscellaneous Items and Accessories
- Instruments, Laboratory Equipments and Accessories
- Electrification, Electric Load and Water
- Maintenance, Suppliers/Manufacturers of Plant and Machineries



- Process of Manufacture
- Flow Sheet Diagram
- List of Raw Materials
- Availability of Raw Materials
- Requirement of Staff & Labour
- Skilled & Unskilled Labour
- Requirement of Land Area
- Built up Area
- Plant Layout



Project Financials

•	Project at a Glance	Annexure
•	Assumptions for Profitability workings	1
•	Plant Economics	2
•	Production Schedule	3
•	Land & Building	4
	Factory Land & Building Site Development Expenses	



•	Plant & Machinery5 Indigenous Machineries
	Other Machineries (Miscellaneous, Laboratory etc.)
•	Other Fixed Assets6 Furniture & Fixtures
	Pre-operative and Preliminary Expenses
	Technical Knowhow
	Provision of Contingencies
•	Working Capital Requirement Per Month7
	Raw Material
	Packing Material
	Lab & ETP Chemical Cost
	Consumable Store



•	Overheads Required Per Month and Per Annum
•	Salary and Wages9
•	Turnover Per Annum10
•	Share Capital11
	Equity Capital Preference Share Capital



- Annexure 1 :: Cost of Project and Means of Finance
- Annexure 2 :: Profitability and Net Cash Accruals
- Revenue/Income/Realisation
- Expenses/Cost of Products/Services/Items
- Gross Profit
- Financial Charges
- Total Cost of Sales
- Net Profit After Taxes
- Net Cash Accruals



- Annexure 3 :: Assessment of Working Capital requirements
- Current Assets
- Gross Working Capital
- Current Liabilities
- Net Working Capital
- Working Note for Calculation of Work-in-process
- Annexure 4 :: Sources and Disposition of Funds



- Annexure 5 :: Projected Balance Sheets
- ROI (Average of Fixed Assets)
- RONW (Average of Share Capital)
- ROI (Average of Total Assets)
- Annexure 6 :: Profitability Ratios
- D.S.C.R
- Earnings Per Share (EPS)
- Debt Equity Ratio



• Annexure 7 :: Break-Even Analysis

- Variable Cost & Expenses
- Semi-Variable/Semi-Fixed Expenses
- Profit Volume Ratio (PVR)
- Fixed Expenses / Cost
- B.E.P



• Annexure 8 to 11 :: Sensitivity Analysis-Price/Volume

- Resultant N.P.B.T
- Resultant D.S.C.R
- Resultant PV Ratio
- Resultant DER
- Resultant ROI
- Resultant BEP



- Annexure 12 :: Shareholding Pattern and Stake Status
- Equity Capital
- Preference Share Capital
- Annexure 13 :: Quantitative Details-Output/Sales/Stocks
- Determined Capacity P.A of Products/Services
- Achievable Efficiency/Yield % of Products/Services/Items
- Net Usable Load/Capacity of Products/Services/Items
- Expected Sales/ Revenue/ Income of Products/ Services/
 Items



• Annexure 14 :: Product wise Domestic Sales

Realisation

• Annexure 15 :: Total Raw Material Cost

• Annexure 16 :: Raw Material Cost per unit

• Annexure 17 :: Total Lab & ETP Chemical Cost

• Annexure 18 :: Consumables, Store etc.

• Annexure 19 :: Packing Material Cost

• Annexure 20 :: Packing Material Cost Per Unit



• Annexure 21 :: I	Employees Expenses
--------------------	---------------------------

- Annexure 22 :: Fuel Expenses
- Annexure 23 :: Power/Electricity Expenses
- Annexure 24 :: Royalty & Other Charges
- Annexure 25 :: Repairs & Maintenance Expenses
- Annexure 26 :: Other Manufacturing Expenses
- Annexure 27 :: Administration Expenses
- Annexure 28 :: Selling Expenses



- Annexure 29 :: Depreciation Charges as per Books (Total)
- Annexure 30 :: Depreciation Charges as per Books (P & M)
- Annexure 31 :: Depreciation Charges as per IT Act WDV (Total)
- Annexure 32 :: Depreciation Charges as per IT Act WDV (P & M)
- Annexure 33 :: Interest and Repayment Term Loans
- Annexure 34 :: Tax on Profits
- Annexure 35 :: Projected Pay-Back Period and IRR



Tags

#Nicotinic Acid from Tobacco Waste, #Nicotinic Acid Production, #Niacin_from_Tobacco, #Production_of_Nicotinic_Acid_from_Tobacco_Waste, from Tobacco Waste #Manufacture of Nicotinic Acid #Nicotinic_Acid_(Niacin), Nicotinic Acid, Production of Nicotinic Nicotinic Acid Production from Tobacco Waste, Niacin Production, Niacin/Nicotinic Acid, #Nicotinic_Acid_Production, Production of Niacin, Niacin (Vitamin B3), Vitamin B3 (Niacin), Manufacture of Nicotinic Acid, Niacin (Nicotinic Acid, Vitamin B3), Manufacturing of Niacin/Nicotinic Acid, Nicotinic Acid, Niacin Manufacture, #Nicotinic_Acid_Plant, Manufacture India, in #Detailed_Project_Report_on_Nicotinic_Acid_Production_from_Tobacco_Wast e, #Project_Report_on_Niacin_Production, Pre-Investment Feasibility Study on Nicotinic Acid Production from Tobacco Waste, Techno-Economic feasibility study on Nicotinic Acid Production from Tobacco Waste, Feasibility report on Nicotinic Acid Production from Tobacco Waste, Free Project Profile on Nicotinic Acid Production, Project profile on Nicotinic Acid Production from Tobacco Waste, Download free project profile on Niacin Production



Niir Project Consultancy Services (NPCS)
can provide Detailed Project Report on
Nicotinic Acid (Niacin) Production
from Tobacco Waste.
Nicotinic Acid (Vitamin B3)
Manufacturing Business

See more

https://bit.ly/2Xk66ge

https://bit.ly/2L5pAmz

https://bit.ly/2WTfUgX



Contact us

NIIR PROJECT CONSULTANCY SERVICES

106-E, Kamla Nagar, Opp. Spark Mall,

New Delhi-110007, India.

Email: <u>npcs.ei@gmail.com</u>, <u>info@entrepreneurindia.co</u>

Tel: +91-11-23843955, 23845654, 23845886, 8800733955

Mobile: +91-9811043595

Fax: +91-11-23845886

Website: www.entrepreneurindia.co, www.niir.org

Take a look at NIIR PROJECT CONSULTANCY SERVICES on #StreetView

https://goo.gl/VstWkd



Follow us



https://www.linkedin.com/company/niir-project-consultancy-services



>https://www.facebook.com/NIIR.ORG



▶<u>https://www.youtube.com/user/NIIRproject</u>



>https://plus.google.com/+EntrepreneurIndiaNewDelhi



>https://twitter.com/npcs_in



https://www.pinterest.com/npcsindia/



Thank You

For more information, visit us at:

www.niir.org
www.entrepreneurindia.co

