
Wooden Pencil Manufacturing Business.

Production of Writing Instruments. Start a Profit Making Stationery




Introduction

Pencils that are sold mainly in market are made of wood. Wooden pencil or lead pencil is an essential item for students and artists. Generally, HB and 2B pencils have popularity in the Indian market. Even in the recent era of computers, printers, tablets, cell phones and a whole host of other writing and drawing instruments, pencil industry is growing.



There is a growing demand for a wooden pencil in the market. The products find application in schools, colleges, government offices, commercial establishments, NGOs and miscellaneous activities.

There is a variety of HB, B, 2B, 3B, 4B, 5B, 6B, 7B, 8B, 9B, and 10B. Writing, drawing, sketching, coloring, and shading are the basic applications of the wooden pencil.



Projected Demand for Pencil

	Quantity	Quantity
Year	(KG)	(Gross)
2013	82,950	96,199
2014	87,098	101,009
2015	91,452	106,059
2016	96,025	111,362
2017	100,826	116,930
2018	105,867	122,729
2019	111,161	128,916
2020	116,719	135,361
2021	122,555	142,130
2022	128,683	149,236



Even in this digital age, pencils are the loyal companions of many schoolchildren, writers, and artists alike. It is estimated that about 15 to 20 billion pencils are used annually. Most pencils have a graphite or charcoal core encased in wood.

The demand for pencils is mainly associated with student population of the country. Education sector is given high priority by the government and a number of schools are opened in various parts of the country, including in the remote rural areas. Enhancement of quality and access at all levels of the education system is the major objective during the GTP period. With the expansion of education facilities and increase in the enrollment rate of the population the demand for pencils will grow substantially.




Global Writing Instruments Market


The global writing instruments market is envisioned to reach USD 22.0 Billion by 2019, exhibiting a compound annual growth rate (CAGR) of 5.3%. Geographically, the global writing instruments market is segmented into North America, Latin America, Western and Eastern Europe, Asia-Pacific and Rest of World.



In terms of distribution channel, the global writing and marking instruments market can be classified into the following divisions: departmental stores, stationers & office supplies, supermarkets/hypermarkets, and online retailing. A host of companies tie up with local schools, colleges, and offices to supply writing instruments, which leads to the dominance of the stationers & office supplies segment. It is projected to develop at a considerable pace during the forecast period due to the mounting literacy rates around the world and increasing number of companies.




Global Writing Instruments Market Value Share (%), By Product Type (2017)





Key players operating in the global writing and marking instruments market include Faber-Castell in Germany, Crayola and Pilot Corporation in the U.S., Uni-ball in Japan, Kokuyo Camlin and Hindustan Pencils Pvt. Ltd. in India. Some of the other noticeable vendors in the market include Shanghai M&G Stationary in China, Societe BIC in France, Kohi-noor HARDTMUTH A.S. in the Czech Republic, Hoshan Pan Gulf in Dubai, Pelikan and Caran d'Ache in Switzerland, A.T. Cross and Newell Rubbermaid in the U.S., and STABILO International, Staedtler Mars GmbH & Co. KG, and MontBlanc International GmbH in Germany.




Writing Instruments Market in India

The demand for writing instruments will continue to grow in India because India's working population is expected to grow by 20% by 2020, leading to a higher per capita income, which in turn leads to greater literacy and a growing demand for stationery.






The Writing Instruments sector today has become more of thinking process of new fads and development as this is considered to be the only key to its progress. A sector which was once a prerogative of a few has today become a highly cluttered market. Even though in today's advanced age where internet and cell phones dominate the market still there is no substitute for writing instruments. Where every other industry has grown this industry has also not restricted to growth. This industry is growing at 8% to 10% p.a.



Major Indian players in the ballpoint pen market are Cello, Lexi, Reynolds, Luxor, Flair, Montex, Todays, Linc and so on. Out of these, Cello, Lexi and Reynolds have a major share of the market. Cello has a wide range of pens that cater to the needs of all types of consumers. Within Cello, Cello Gripper is the one that sells the most. Other ones are Maxwriter. Technotip, Pinpoint, Finegrip, Trica, etc. Lexi 5 is the bestselling brand from Lexi. Its Rs 5/- MRP makes it one of the most desired brands among the consumers. Reynolds, too, has a substantial share of the market. Reynolds 045, 040, Jetter are the ones that are doing well for Reynolds, with 045 selling the most.





Machinery Photographs






Sharpening and Chamfering Machine

Lead Pressing Machine



Automatic Grooving Machine





Project at a Glance

COST	OF PROJE	CT		MEANS	OF FINA	NCE	
	Existin	Propose			Existin	Propose	
Particulars	g	đ	Total	Particulars	g	d	Total
Land & Site							
Development Exp.	0.00	0.00	0.00	Capital	0.00	13.83	13.83
Buildings	0.00	0.00	0.00	Share Premium	0.00	0.00	0.00
				Other Type Share			
Plant & Machineries	0.00	31.30	31.30	Capital	0.00	0.00	0.00
Motor Vehicles	0.00	2.00	2.00	Reserves & Surplus	0.00	0.00	0.00
Office Automation							
Equipments	0.00	12.25	12.25	Cash Subsidy	0.00	0.00	0.00
Technical Knowhow				Internal Cash			
Fees & Exp.	0.00	2.50	2.50	Accruals	0.00	0.00	0.00
Franchise & Other				Long/Medium Term			
Deposits	0.00	0.00	0.00	Borrowings	0.00	41.49	41.49
Preliminary& Pre-							
operative Exp	0.00	0.50	0.50	Debentures / Bonds	0.00	0.00	0.00
Provision for				Unsecured			
Contingencies	0.00	3.00	3.00	Loans/Deposits	0.00	0.00	0.00
Margin Money -							
Working Capital	0.00	3.77	3.77				
TOTAL	0.00	55.32	55.32	TOTAL	0.00	55.32	55.32



Project at a Glance

www.entrepreneurindia.co

Yea r	Annu	alised	Book Valu e	Debt	Divid end		ined ings	Payo ut	Probab le Marke t Price	Ratio	Yield Price/ Book Value
	DDG	QDDQ	D (7.1	Per	D (21			No.of	
	EPS	CEPS	Per S	Share	Share		Share			Times	
	`		`	`	`	%	`	%	`		%
1-			13.0			100.					
2	3.04	8.12	4	24.00	0.00	00	3.04	0.00	3.04	1.00	0.00
2-			19.4			100.					
3	6.41	10.79	5	18.00	0.00	00	6.41	0.00	6.41	1.00	0.00
3-			29.0			100.					
4	9.64	13.43	9	12.00	0.00	00	9.64	0.00	9.64	1.00	0.00
			41.7			100.					
4-5	12.68	15.96	6	6.00	0.00	00	12.68	0.00	12.68	1.00	0.00
			57.2			100.					
5-6	15.48	18.33	5	0.00	0.00	00	15.48	0.00	15.48	1.00	0.00
地震			HA PS				Specific States				an a garage and figures in the

Pro.	ject	at	a	G	an	ce

all

D. S. C. R.

Indivi Cumul Over

ative

(Number of times)

1.23

1.39

1.55

1.74

1.93

www.entrepreneurindia.co

Yea

r

Initi al

1-

2-

3

3-

4

4-5

dual

1.23

1.56

1.94

2.39

5-6 2.91

Project at a Glance

Project at a Glance	Proj	ect	at a	Glance	
----------------------------	------	-----	------	--------	--

Debt Equit Total Retur

Depos Equit Wort Net

y as-

y

(Number of

times)

3.00

1.84

0.93

0.41

0.14

0.00

its

Debt

3.00

1.84

0.93

0.41

0.14

0.00

1.93

Net n on

Wort

h

%

GPM

%

24.06

28.40

31.28

%

33.19

%

34.41

%

h

%

2.31

1.29

0.69

0.35

0.17

Profitability Ratio

PAT

%

4.76% | 4.43% | 72.56 | 5%

19.24 12.30 108.4 76.0

21.36 | 13.52 | 120.4 | 76.0

%

%

7.99% 84.34 6%

96.38

6

Net

ibutio n

Contr Ratio

P/V

%

76.3

76.0

76.0

6%

5%

5%

PBT

%

11.48

%

%

%

16.09 10.52

Assets Curre

nt

Ratio

0.90

1.28

1.79

2.42

5.05

Turno

ver

Ratio

1.65

1.86

1.92

1.86

1.73

Project at a Glance

BEP	

BEP - Maximum Utilisation Year

Cash BEP (% of Installed Capacity)

Total BEP (% of Installed Capacity)

IRR, PAYBACK and FACR

Internal Rate of Return .. (In %age)

www.entrepreneurindia.co

Payback Period of the Project is (In Years)

Fixed Assets Coverage Ratio (No. of times)

24.60%



68.60%

71.87%



Major Queries/Questions Answered in the Report?

- 1. What is Wooden Pencil Manufacturing industry?
- 2. How has the Wooden Pencil Manufacturing industry performed so far and how will it perform in the coming years?
- 3. What is the Project Feasibility of Wooden Pencil Manufacturing Plant?
- 4. What are the requirements of Working Capital for setting up Wooden Pencil Manufacturing plant?



- 5. What is the structure of the Wooden Pencil Manufacturing Business and who are the key/major players?
- 6. What is the total project cost for setting up Wooden Pencil Manufacturing Business?
- 7. What are the operating costs for setting up Wooden Pencil Manufacturing plant?
- 8. What are the machinery and equipment requirements for setting up Wooden Pencil Manufacturing plant?



- 9. Who are the Suppliers and Manufacturers of Plant & Machinery for setting up Wooden Pencil Manufacturing plant?
- 10. What are the requirements of raw material for setting up Wooden Pencil Manufacturing plant?
- 11. Who are the Suppliers and Manufacturers of Raw materials for setting up Wooden Pencil Manufacturing Business?
- 12. What is the Manufacturing Process of Wooden Pencil?



- 13. What is the total size of land required for setting up Wooden Pencil Manufacturing plant?
- 14. What will be the income and expenditures for Wooden Pencil Manufacturing Business?
- 15. What are the Projected Balance Sheets of Wooden Pencil Manufacturing plant?
- 16. What are the requirement of utilities and overheads for setting up Wooden Pencil Manufacturing plant?
- 17. What is the Built up Area Requirement and cost for setting up Wooden Pencil Manufacturing Business?



- 18. What are the Personnel (Manpower) Requirements for setting up Wooden Pencil Manufacturing Business?
- 19. What are Statistics of Import & Export for Wooden Pencil?
- 20. What is the time required to break-even of Wooden Pencil Manufacturing Business?
- 21. What is the Break-Even Analysis of Wooden Pencil Manufacturing plant?
- 22. What are the Project financials of Wooden Pencil Manufacturing Business?



- 23. What are the Profitability Ratios of Wooden Pencil Manufacturing Project?
- 24. What is the Sensitivity Analysis-Price/Volume of Wooden Pencil Manufacturing plant?
- 25. What are the Projected Pay-Back Period and IRR of Wooden Pencil Manufacturing plant?
- 26. What is the Process Flow Sheet Diagram of Wooden Pencil Manufacturing project?



- 27. What are the Market Opportunities for setting up Wooden Pencil Manufacturing plant?
- 28. What is the Market Study and Assessment for setting up Wooden Pencil Manufacturing Business?
- 29. What is the Plant Layout for setting up Wooden Pencil Manufacturing Business?



Table of Contents of the Project Report



www.entrepreneurindia.co

1. District Profile & Geotechnical Site Characterization

- 1.1. General
- 1.2. Location & Geographical Area
- 1.3. Topography
- 1.4. Administrative set up
- 1.5. Map
- 1.6. Industry at a Glance
- 1.7. Large Scale Industries/Public Sector undertakings
- 1.8. Medium Scale Enterprises
- 2. Introduction
- 3. History
- 4. Uses and Applications
- 5. Types of Pencil
- 6. B.I.S. Specifications
- 6.1. IS: 3084 1975 Pencil slats (first revision) with amendments No. 1 and No. 2
- 6.2. IS: 1375 1981 Black Lead Pencil (first revision)
- 6.3. IS: 3214 Engineer's drawing Instruments, pencil point (Reaffirmed 1977).
- 7. Specifications of the Pencils
- 8. Market Survey



8.1.	Writing Instruments
8.2.	Leading Brands
8.3.	Market Structure
9.	Financials & Comparison of Major Indian Players/Companies
9.1.	About Financial Statements of CMIE Database
9.2.	Profits & Appropriations
9.3.	Total Liabilities
9.4.	Total Assets
9.5.	Net Cash Flow from Operating Activities
9.6.	Section – I
9.6.1.	Name of Company with Contact Details
9.6.2.	Name of Director(S)
9.6.3.	Plant Capacity
9.6.4.	Location of Plant
9.6.5.	Name of Raw Material(S) Consumed With Quantity & Cost
9.7.	Section – II
9.7.1.	Assets
9.7.2.	Cash Flow
9.7.3.	Cost as % Ge of Sales
9.7.4.	Forex Transaction
9.7.5.	Growth in Assets & Liabilities
9.7.6.	Growth in Income & Expenditure
9.7.7.	Income & Expenditure
9.7.8.	Liabilities
9.7.9.	Liquidity Ratios



9.1.10.	Trontability Natio
9.7.11.	Profits
9.7.12.	Return Ratios
9.7.13.	Structure of Assets & Liabilities (%)
9.7.14.	Working Capital & Turnover Ratios
10.	Export & Import Statistics Data of India
10. 10.1.	Export & Import Statistics Data of India Export Statistics Data on Wooden Pencil
10.1.	Export Statistics Data on Wooden Pencil
10.1. 10.2.	Export Statistics Data on Wooden Pencil

12. Pencil Manufacturing Process

- 12.1. Pencils with Erasers
- 12.2. Inspection & Quality Control

Profitability Ratio

13. Process Flow Diagram

13.1. Manufacturing of Lead Pencils

14. Suppliers of Raw Material

- 15. Suppliers of Plant & Machinery
- 15.1. Complete Machinery Suppliers

16. Raw Material, Product & Machinery Photographs

17. Quotation of Plant, Machinery and Equipments from Supplier



9710

Project Financials

•	Project at a Glance	Annexure
•	Assumptions for Profitability workings	1
•	Plant Economics	2
•	Production Schedule	3
•	Land & Building	4
	Factory Land & Building Site Development Expenses	



•		ery5 digenous Machineries
	Ot	ther Machineries (Miscellaneous, Laboratory etc.)
•		sets6 Irniture & Fixtures
	Pr	e-operative and Preliminary Expenses
	Te	echnical Knowhow
	Pr	ovision of Contingencies
•	Working Capita	al Requirement Per Month7
	Ra	aw Material
	Pa	ncking Material
	La	b & ETP Chemical Cost
	Co	onsumable Store
A		



•	Overheads Required Per Month and Per Annum
•	Salary and Wages9
•	Turnover Per Annum10
•	Share Capital11 Equity Capital Preference Share Capital



- Annexure 1 :: Cost of Project and Means of Finance
- Annexure 2 :: Profitability and Net Cash Accruals
- Revenue/Income/Realisation
- Expenses/Cost of Products/Services/Items
- Gross Profit
- Financial Charges
- Total Cost of Sales
- Net Profit After Taxes
- Net Cash Accruals



- Annexure 3 :: Assessment of Working Capital requirements
- Current Assets
- Gross Working Capital
- Current Liabilities
- Net Working Capital
- Working Note for Calculation of Work-in-process
- Annexure 4 :: Sources and Disposition of Funds



- Annexure 5 :: Projected Balance Sheets
- ROI (Average of Fixed Assets)
- RONW (Average of Share Capital)
- ROI (Average of Total Assets)
- Annexure 6 :: Profitability Ratios
- D.S.C.R
- Earnings Per Share (EPS)
- Debt Equity Ratio



• Annexure 7 :: Break-Even Analysis

- Variable Cost & Expenses
- Semi-Variable/Semi-Fixed Expenses
- Profit Volume Ratio (PVR)
- Fixed Expenses / Cost
- B.E.P



• Annexure 8 to 11 :: Sensitivity Analysis-Price/Volume

- Resultant N.P.B.T
- Resultant D.S.C.R
- Resultant PV Ratio
- Resultant DER
- Resultant ROI
- Resultant BEP



- Annexure 12 :: Shareholding Pattern and Stake Status
- Equity Capital
- Preference Share Capital
- Annexure 13 :: Quantitative Details-Output/Sales/Stocks
- Determined Capacity P.A of Products/Services
- Achievable Efficiency/Yield % of Products/Services/Items
- Net Usable Load/Capacity of Products/Services/Items
- Expected Sales/ Revenue/ Income of Products/ Services/
 Items



• Annexure 14 :: Product wise Domestic Sales

Realisation

• Annexure 15 :: Total Raw Material Cost

• Annexure 16 :: Raw Material Cost per unit

• Annexure 17 :: Total Lab & ETP Chemical Cost

• Annexure 18 :: Consumables, Store etc.

• Annexure 19 :: Packing Material Cost

• Annexure 20 :: Packing Material Cost Per Unit



Employees Expenses Annexure 21 Annexure 22 **Fuel Expenses Power/Electricity Expenses** Annexure 23 **Royalty & Other Charges** Annexure 24 Annexure 25 **Repairs & Maintenance Expenses Other Manufacturing Expenses** Annexure 26 Annexure 27 **Administration Expenses Selling Expenses** Annexure 28



- Annexure 29 :: Depreciation Charges as per Books (Total)
- Annexure 30 :: Depreciation Charges as per Books (P & M)
- Annexure 31 :: Depreciation Charges as per IT Act WDV (Total)
- Annexure 32 :: Depreciation Charges as per IT Act WDV (P & M)
- Annexure 33 :: Interest and Repayment Term Loans
- Annexure 34 :: Tax on Profits

www.entrepreneurindia.co

• Annexure 35 :: Projected Pay-Back Period and IRR



Reasons for Buying our Report:

- This report helps you to identify a profitable project for investing or diversifying into by throwing light to crucial areas like industry size, market potential of the product and reasons for investing in the product
- This report provides vital information on the product like it's characteristics and segmentation
- This report helps you market and place the product correctly by identifying the target customer group of the product



- This report helps you understand the viability of the project by disclosing details like machinery required, project costs and snapshot of other project financials
- The report provides a glimpse of government regulations applicable on the industry
- The report provides forecasts of key parameters which helps to anticipate the industry performance and make sound business decisions



Our Approach:

- Our research reports broadly cover Indian markets, present analysis,
 outlook and forecast for a period of five years.
- The market forecasts are developed on the basis of secondary research and are cross-validated through interactions with the industry players
- We use reliable sources of information and databases. And information from such sources is processed by us and included in the report



Scope of the Report

The report titled "Market Survey cum Detailed Techno Economic Feasibility Report on Wooden Pencil." provides an insight into Wooden Pencil market in India with focus on uses and applications, Manufacturing Process, Process Flow Sheets, Plant Layout and Project Financials of Wooden Pencil project. The report assesses the market sizing and growth of the Indian Wooden Pencil Industry. While expanding a current business or while venturing into new business, entrepreneurs are often faced with the dilemma of zeroing in on a suitable product/line. And before diversifying/venturing into any product, they wish to study the following aspects of the identified product:



- Good Present/Future Demand
- Export-Import Market Potential
- Raw Material & Manpower Availability
- Project Costs and Payback Period

We at NPCS, through our reliable expertise in the project consultancy and market research field, have demystified the situation by putting forward the emerging business opportunity in the Wooden Pencil sector in India along with its business prospects. Through this report we have identified Wooden Pencil project as a lucrative investment avenue.



Tags

#Wooden Pencil Manufacturing, #Wooden Pencils, #Pencil Manufacturing, #Production_of_Pencil, Pencil Manufacturing Cost, How to Make Pencil, How to Make a Wooden Pencil, Pencil Manufacturing Process PPT, Pencil Manufacturing Process, How Pencil is made? #Wooden_Pencil_Manufacturing_Business, Wood Pencil Production, Manufacture of Pencils in India, Wooden Pencil Making Plant, Wooden Pencils Manufacture, Production and Manufacture of Wooden Pencil, Wooden Pencils Manufacturing Plant, Profile on Production of Pencil, Wooden Pencil Production Business, #Feasibility_Study_for_Production_of_Wooden_Pencil, Project Report on Wooden Pencil manufacturing Industry, #Detailed_Project_Report_on_Wooden_Pencil_Production, Project Report on Wooden Pencil Production, Pre-Investment Feasibility Study on Wooden Pencil Production, Techno-Economic feasibility study on Wooden Pencil Production, Feasibility report on Wooden Pencil Production, Free Project Profile on Wooden Pencil Production, Project profile on Wooden Pencil Production, Download free project profile on Wooden Pencil Production. #How_to_Start_Wooden_Pencil_Manufacturing_Business, #Wooden_Pencil_Manufacturing_Industry, Pencil Factory, Pencil Manufacturing Unit, #How_to_start_Pencil_Making_Business, Pencils Manufacturing Business, Pencil Industry, Writing Instruments Making Process, Writing Instrument Industry, Stationery Manufacturing, Writing Instruments Manufacturing, Production of Writing Instruments, Writing Instruments Production, How to Start a Pencil Making Factory, How to Start a Stationery Business, Starting a Stationery Business, Stationery Business Ideas, Stationery Products Making Business



Niir Project Consultancy Services (NPCS) can provide Detailed Project Report on Wooden Pencil Manufacturing Business.

Production of Writing Instruments.
Start a Profit Making Stationery
Business

See more

https://goo.gl/AMfuLn https://goo.gl/2BKm9H



Visit us at

www.entrepreneurindia.co



Take a look at Niir Project Consultancy Services on #Street View

https://goo.gl/VstWkd

Locate us on

Google Maps

https://goo.gl/maps/BKkUtq9gevT2



OUR CLIENTS

Our inexhaustible Client list includes public-sector companies, Corporate Houses, Government undertaking, individual entrepreneurs, NRI, Foreign investors, non-profit organizations and educational institutions from all parts of the World. The list is just a glimpse of our esteemed & satisfied Clients.

Click here to take a look https://goo.gl/G3ICjV



Free Instant Online Project Identification and Selection Service

Our Team has simplified the process for you by providing a "Free Instant Online Project Identification & Selection" search facility to identify projects based on multiple search parameters related to project costs namely: Plant & Machinery Cost, Total Capital Investment, Cost of the project, Rate of Return% (ROR) and Break Even Point % (BEP). You can sort the projects on the basis of mentioned pointers and identify a suitable project matching your investment requisites......Read more



Download Complete List of Project

<u>Reports:</u>

Detailed Project Reports

NPCS is manned by engineers, planners, specialists, financial experts, economic analysts and design specialists with extensive experience in the related industries.

Our Market Survey cum Detailed Techno Economic Feasibility Report provides an insight of market in India. The report assesses the market sizing and growth of the Industry. While expanding a current business or while venturing into new business, entrepreneurs are often faced with the dilemma of zeroing in on a suitable product/line.



And before diversifying/venturing into any product, they wish to study the following aspects of the identified product:

- Good Present/Future Demand
- Export-Import Market Potential
- Raw Material & Manpower Availability
- Project Costs and Payback Period

The detailed project report covers all aspect of business, from analyzing the market, confirming availability of various necessities such as Manufacturing Plant, Detailed Project Report, Profile, Business Plan, Industry Trends, Market Research, Survey, Manufacturing Process, Machinery, Raw Materials, Feasibility Study, Investment Opportunities, Cost and Revenue, Plant Economics, Production Schedule,



Working Capital Requirement, uses and applications, Plant Layout, Project Financials, Process Flow Sheet, Cost of Project, Projected Balance Sheets, Profitability Ratios, Break Even Analysis. The DPR (Detailed Project Report) is formulated by highly accomplished and experienced consultants and the market research and analysis are supported by a panel of experts and digitalized data bank.

We at NPCS, through our reliable expertise in the project consultancy and market research field, have demystified the situation by putting forward the emerging business opportunity in India along with its business prospects.....Read more



Contact us

NIIR PROJECT CONSULTANCY SERVICES

106-E, Kamla Nagar, Opp. Spark Mall,

New Delhi-110007, India.

Email: <u>npcs.ei@gmail.com</u>, <u>info@entrepreneurindia.co</u>

Tel: +91-11-23843955, 23845654, 23845886, 8800733955

Mobile: +91-9811043595

Fax: +91-11-23845886

Website: www.entrepreneurindia.co, www.niir.org

Take a look at NIIR PROJECT CONSULTANCY SERVICES on #StreetView

https://goo.gl/VstWkd




NIIR PROJECT CONSULTANCY SERVICES

An ISO 9001:2015 Company



Who are we?

- One of the leading reliable names in industrial world for providing the most comprehensive technical consulting services
- We adopt a systematic approach to provide the strong fundamental support needed for the effective delivery of services to our Clients' in India & abroad



We at NPCS want to grow with you by providing solutions scale to suit your new operations and help you reduce risk and give a high return on application investments. We have successfully achieved top-notch quality standards with a high level of customer appreciation resulting in long lasting relation and large amount of referral work through technological breakthrough and innovative concepts. A large number of our Indian, Overseas and NRI Clients have appreciated our expertise for excellence which speaks volumes about our commitment and dedication to every client's success.



We bring deep, functional expertise, but are known for our holistic perspective: we capture value across boundaries and between the silos of any organization. We have proven a multiplier effect from optimizing the sum of the parts, not just the individual pieces. We actively encourage a culture of innovation, which facilitates the development of new technologies and ensures a high quality product.



What do we offer?

- Project Identification
- Detailed Project Reports/Pre-feasibility Reports
- Market Research Reports
- Business Plan
- Technology Books and Directory
- Industry Trend
- Databases on CD-ROM
- Laboratory Testing Services
- Turnkey Project Consultancy/Solutions
- Entrepreneur India (An Industrial Monthly Journal)



How are we different?

- We have two decades long experience in project consultancy and market research field
- We empower our customers with the prerequisite know-how to take sound business decisions
- We help catalyze business growth by providing distinctive and profound market analysis
- We serve a wide array of customers, from individual entrepreneurs to Corporations and Foreign Investors
- We use authentic & reliable sources to ensure business precision



Our Approach



Thorough analysis of the project

Economic feasibility study of the Project

Market potential survey/research

Report Compilation



Contact us

NIIR PROJECT CONSULTANCY SERVICES

106-E, Kamla Nagar, Opp. Spark Mall,

New Delhi-110007, India.

Email: <u>npcs.ei@gmail.com</u>, <u>info@entrepreneurindia.co</u>

Tel: +91-11-23843955, 23845654, 23845886, 8800733955

Mobile: +91-9811043595

Fax: +91-11-23845886

Website: www.entrepreneurindia.co, www.niir.org

Take a look at NIIR PROJECT CONSULTANCY SERVICES on #StreetView

https://goo.gl/VstWkd



Follow us



https://www.linkedin.com/company/niir-project-consultancy-services



>https://www.facebook.com/NIIR.ORG



▶<u>https://www.youtube.com/user/NIIRproject</u>



>https://plus.google.com/+EntrepreneurIndiaNewDelhi



>https://twitter.com/npcs_in



https://www.pinterest.com/npcsindia/





For more information, visit us at:
www.niir.org
www.entrepreneurindia.co

