Mink Blankets Manufacturing Industry.

Production of Soft Mink Blanket.

Start a Blanket Business



Introduction

A mink blanket refers to the feel of the blanket. These blankets are widely in demand owing to their beautiful appearance and trendy patterns. The blanket is made from a synthetic acrylic blend. It is woven to feel like mink. For a very soft and warm blanket.





Features:

- Tear resistant property
- Elegant design
- Perfect finishing

In the past, Mink blankets (also called Raschel blankets) were mainly made from acrylic fibers.





Nowadays, consumers are spending a significant amount of money to keep their houses warm as well as properly insulated during winter. One of the ways of ensuring warmth and comfort during winter is the usage of bedding blankets usually while resting or sleeping. A blanket is a piece of cloth designed to offer warmth and absorb moisture, especially while sleeping. These type of bedding blankets are also used for decorative purpose.



npcs

The global blanket market is expected to grow in the near future. In addition, a global increase in private consumption expenditure is likely to boost the consumption of luxury and decorative products, especially in emerging countries, which is also expected to boost the demand for blankets in the near future.

The revenue generated from blankets is estimated to be valued at over US\$ 6,676.4 Mn in 2018, which is projected to increase at a CAGR of 4.5% during the forecast period (2018-2027).





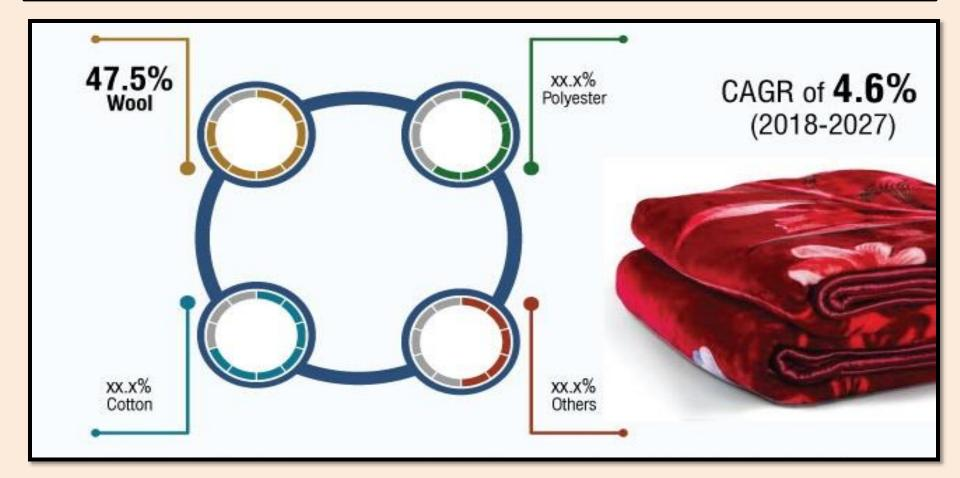
The global blanket market has been surging at a significant rate in terms of value sales, which can be attributed to growth in the demand for blanket products, such as the electric blankets and regular blankets. Over the years, the global market has witnessed evolution in terms of product offerings and the quality of products. With the varying needs and demands of target customers in winter, the global blanket market has been witnessing the advent of new and innovative trends.

The Blanket Market is subject to witness a substantial growth due to the growing consumer awareness, wide range of prices and design available in the market. Introduction of electric blankets are expected to attract more customers, thus boosting overall sale of the product.





Blanket Market Share (%), By Base Material (2018)





The Blanket Market is subject to witness a substantial growth due to the growing consumer awareness, wide range of prices and design available in the market.

Increase in number of advantages associated with the product coupled with growing population are some of key driving factors for the sustained growth of market, in the recent years. Globally, the market is predicted to generate massive revenue over the next seven years, providing numerous opportunities for market players to invest for further development in the blanket market.





Furthermore, exclusive features such as machine washable and stain resistant blankets make, which are friendlier and comfortable to users, are gaining traction in the end-user market in the recent years. Increasing demand form countries with extreme weather condition are propelling market demand for blanket over the forecast period.





The market is broadly categorized into five major segments based on the product type such as woven acrylic blankets, knitted polyester blanket, cotton blanket, electric cotton blanket, and wool blanket. The wool blanket is considered as one of the faster growing segment in the blanket market with substantial revenue generation in the last few years. Growing popularity of the wool blanket segment is attributed to properties. Electric cotton blanket segment also witnesses its substantial growth owing to enhanced capacity to control the amount of heat the blanket produces.





The key manufacturers in the Blanket include:

- ChappyWrap
- Pendleton
- Garnet Hill
- Woolrich
- The Company Store
- Land of Nod
- Denali
- Pine Cone Hill
- Cuddledown
- Berkshire





Blanket Market is categorized based on geography into United States, Mexico, Canada, Germany, England, France, Russia, Italy, Japan, China, Korea, Brazil, India, Australia, Southeast Asia, Africa and Middle East. North America accounted for the major share of the Blanket Market Size in 2017 and will continue to lead in the forecast period.





Machinery Photographs



WARPING MACHINE




SLITTING MACHINE





BRUSHING MACHINE



DOUBLE RASCHEL MACHINE



COST O	MEANS OF FINANCE						
	Existin	Propose			Existin	Propose	
Particulars	g	đ	Total	Particulars	g	d	Total
Land & Site							
Development Exp.	0.00	220.00	220.00	Capital	0.00	512.07	512.07
Buildings	0.00	227.60	227.60	Share Premium	0.00	0.00	0.00
				Other Type Share			
Plant & Machineries	0.00	1030.88	1030.88	Capital	0.00	0.00	0.00
Motor Vehicles	0.00	10.00	10.00	Reserves & Surplus	0.00	0.00	0.00
Office Automation							
Equipments	0.00	125.00	125.00	Cash Subsidy	0.00	0.00	0.00
Technical Knowhow				Internal Cash			
Fees & Exp.	0.00	20.00	20.00	Accruals	0.00	0.00	0.00
Franchise & Other				Long/Medium Term			1536.2
Deposits	0.00	0.00	0.00	Borrowings	0.00	1536.20	0
Preliminary& Pre-							
operative Exp	0.00	5.00	5.00	Debentures / Bonds	0.00	0.00	0.00
Provision for				Unsecured			
Contingencies	0.00	100.00	100.00	Loans/Deposits	0.00	0.00	0.00
Margin Money -							
Working Capital	0.00	309.80	309.80				
							2048.2
TOTAL	0.00	2048.27	2048.27	TOTAL	0.00	2048.27	7



Yea r	Annu	alised	Book Valu e	Debt	Divid end		uined nings	Payo ut	Probab le Marke t Price	Ratio	Yield Price/ Book Value
	EPS CEPS		Per S	Per Share Shar		Per Share				No.of Times	
	•	•	•	•	•	%	•	%	•		%
1-			15.4			100.					
2	5.44	9.47	4	24.00	0.00	00	5.44	0.00	5.44	1.00	0.00
2-			24.0			100.					
3	8.61	12.08	5	18.00	0.00	00	8.61	0.00	8.61	1.00	0.00
3-			35.0			100.					
4	11.02	14.00	7	12.00	0.00	00	11.02	0.00	11.02	1.00	0.00
			48.8			100.					
4-5	13.76	16.33	3	6.00	0.00	00	13.76	0.00	13.76	1.00	0.00
			65.2			100.					
5-6	16.42	18.64	5	0.00	0.00	00	16.42	0.00	16.42	1.00	0.00



Yea r		. S. C. R		/ -	Equit y as- Equit y	Net	n on		Profita				Turno	Ratio
		Cumul ative	Over all					GPM	PBT		Net Contr ibutio n	Ratio		
	(Nurr	ber of ti	imes)	•	iber of nes)	%	%	%	%	%		%		
Initi al	•			3.00	3.00	70	, ,		, , ,	, ,		, 0		
1- 2	1.37	1.37		1.55	1.55	3.44		7.39%	3.75%		2131. 90	21.2 8%	2.87	1.10
2- 3	1.71	1.53		0.75	0.75	2.14			5.63%		2235.		3.03	1.24
3- 4	2.01	1.68	2.03			1.44			6.52%		2512.			1.40
4-5		1.84	-	0.12		1.01			7.36%		2820.			1.57
5-6		2.03		0.00	0.00	0.73			7.96%		3128.			1.97



BEP

BEP - Maximum Utilisation Year	5
Cash BEP (% of Installed Capacity)	52.38%
Total BEP (% of Installed Capacity)	56.01%
IRR, PAYBACK and FACR	
Internal Rate of Return (In %age)	28.43%
	2 Years 3
Payback Period of the Project is (In Years)	Months
Fixed Assets Coverage Ratio (No. of times)	16.660



Major Queries/Questions Answered in the Report?

- 1. What is Mink Blankets Manufacturing industry?
- 2. How has the Mink Blankets Manufacturing industry performed so far and how will it perform in the coming years ?
- 3. What is the Project Feasibility of Mink Blankets Manufacturing Plant ?

4. What are the requirements of Working Capital for setting up Mink Blankets Manufacturing plant ?



5. What is the structure of the Mink Blankets Manufacturing Business and who are the key/major players ?

- 6. What is the total project cost for setting up Mink Blankets Manufacturing Business?
- 7. What are the operating costs for setting up Mink Blankets Manufacturing plant ?
- 8. What are the machinery and equipment requirements for setting up Mink Blankets Manufacturing plant ?



9. Who are the Suppliers and Manufacturers of Plant & Machinery for setting up Mink Blankets Manufacturing plant ?

- **10.** What are the requirements of raw material for setting up Mink Blankets Manufacturing plant ?
- 11. Who are the Suppliers and Manufacturers of Raw materials for setting up Mink Blankets Manufacturing Business?
- 12. What is the Manufacturing Process of Mink Blankets?



13. What is the total size of land required for setting up Mink Blankets Manufacturing plant ?

14. What will be the income and expenditures for Mink Blankets Manufacturing Business?

15. What are the Projected Balance Sheets of Mink Blankets Manufacturing plant ?

16. What are the requirement of utilities and overheads for setting up Mink Blankets Manufacturing plant?

17. What is the Built up Area Requirement and cost for setting up Mink Blankets Manufacturing Business?



18. What are the Personnel (Manpower) Requirements for setting up Mink Blankets Manufacturing Business?

19. What are Statistics of Import & Export for Mink Blankets?

20. What is the time required to break-even of Mink Blankets Manufacturing Business?

21.What is the Break-Even Analysis of Mink Blankets Manufacturing plant?

22.What are the Project financials of Mink Blankets Manufacturing Business?



23. What are the Profitability Ratios of Mink Blankets Manufacturing Project?

24. What is the Sensitivity Analysis-Price/Volume of Mink Blankets Manufacturing plant?

25. What are the Projected Pay-Back Period and IRR of Mink Blankets Manufacturing plant?

26. What is the Process Flow Sheet Diagram of Mink Blankets Manufacturing project?



27. What are the Market Opportunities for setting up Mink Blankets Manufacturing plant?

28. What is the Market Study and Assessment for setting up Mink Blankets Manufacturing Business?

29. What is the Plant Layout for setting up Mink Blankets Manufacturing Business?







- **1. PROJECT PROFILE**
- 1.1. STATE PROFILE & GEOTECHNICAL SITE CHARACTERIZATION
- 1.1.1. General
- 1.1.2. Physical Characteristics
- 1.1.3. Climate & Rainfall
- 1.1.4. Мар
- 1.1.5. Languages and Culture
- 1.1.6. Economy & Industry

2. INTRODUCTION

2.1. MINK BLANKETS

3. USES OF BLANKET

4. TYPES OF BLANKET

- 4.1. TYPES & SPECIFICATION
- 4.2. SIZES & WEIGHT SPECIFICATION

5. B.I.S. SPECIFICATION

6. MARKET SURVEY

- 6.1. INDIA HOME FURNISHING MARKET
- 6.2. BLANKET MARKETS IN THE WORLD

7. EXPORT & IMPORT – ALL COUNTRIES

- 7.1. EXPORT ALL COUNTRIES
- 7.2. IMPORT ALL COUNTRIES



- 8. FINANCIALS & COMPARISON OF MAJOR INDIAN PLAYERS/COMPANIES
- 8.1. ABOUT FINANCIAL STATEMENTS OF CMIE DATABASE
- 8.2. PROFITS & APPROPRIATIONS
- 8.3. TOTAL LIABILITIES
- 8.4. TOTAL ASSETS
- 8.5. NET CASH FLOW FROM OPERATING ACTIVITIES
- 8.6. SECTION I
- 8.6.1. Name of Company with Contact Details
- 8.6.2. Name of Director(S)
- 8.6.3. Plant Capacity
- 8.6.4. Location of Plant
- 8.6.5. Name of Raw Material(S) Consumed With Quantity & Cost
- 8.7. SECTION II
- 8.7.1. Assets
- 8.7.2. Cash Flow
- 8.7.3. Cost as % Ge of Sales
- 8.7.4. Growth in Assets & Liabilities
- 8.7.5. Growth in Income & Expenditure
- 8.7.6. Income & Expenditure
- 8.7.7. Liabilities
- 8.7.8. Liquidity Ratios
- 8.7.9. Profitability Ratio
- 8.7.10. Profits
- 8.7.11. Return Ratios
- 8.7.12. Structure of Assets & Liabilities (%)
- 8.7.13. Working Capital & Turnover Ratios

9. EXPORT & IMPORT STATISTICS DATA OF INDIA

- 9.1. EXPORT STATISTICS DATA FOR MINK BLANKET
- 9.2. IMPORT STATISTICS DATA FOR MINK BLANKET



10. PRESENT MANUFACTURERS

11. RAW MATERIAL DETAILS

12. MANUFACTRING PROCESS OF MINK BLANKET

- 12.1. MINK BLANKET PLANT 2 PLY ON CIRCULAR KNITTING MACHINE
- 12.2. MINK BLANKET PLANT (RASCHEL KNITTING MACHINE)

13. PROCESS FLOW DIAGRAM

- 13.1. MINK BLANKET PLANT 2 PLY ON CIRCULAR KNITTING MACHINE
- 13.2. MINK BLANKET PLANT (RASCHEL KNITTING MACHINE)

14. SUPPLIERS OF RAW MATERIAL

- **15. SUPPLIERS OF PLANT & MACHINERY**
- **16. PLANT LAYOUT**
- **17. MACHINERY, RAW MATERIAL & PRODUCT PHOTOGRAPHS**
- 17.1. MACHINERY PHOTOGRAPHS
- 17.2. RAW MATERIAL PHOTOGRAPHS
- 17.3. PRODUCT PHOTOGRAPHS

18. QUOTATION OF PLANT, MACHINERY AND EQUIPMENTS FROM SUPPLIER



Project Financials

•	Project at a Glance	Annexure
•	Assumptions for Profitability workings	1
•	Plant Economics	2
•	Production Schedule	3
•	Land & Building. Factory Land & Building Site Development Expenses	4



	Plant & Machinery
•	Other Fixed Assets
•	Working Capital Requirement Per Month



•	Overheads Required Per Month and Per Annum
	Utilities & Overheads (Power, Water and Fuel Expenses etc.)
	Royalty and Other Charges
	Selling and Distribution Expenses

•	Salary and Wages	9
•	Turnover Per Annum10)
•	Share Capital11	

Equity Capital Preference Share Capital



- Annexure 1 :: Cost of Project and Means of Finance
- Annexure 2 :: Profitability and Net Cash Accruals
- Revenue/Income/Realisation
- Expenses/Cost of Products/Services/Items
- Gross Profit
- Financial Charges
- Total Cost of Sales
- Net Profit After Taxes
- Net Cash Accruals



• Annexure 3 :: Assessment of Working Capital requirements

- Current Assets
- Gross Working Capital
- Current Liabilities
- Net Working Capital
- Working Note for Calculation of Work-in-process
- Annexure 4 :: Sources and Disposition of Funds



• Annexure 5 :: Projected Balance Sheets

- ROI (Average of Fixed Assets)
- RONW (Average of Share Capital)
- ROI (Average of Total Assets)
- Annexure 6 :: Profitability Ratios
- **D.S.C.R**
- Earnings Per Share (EPS)
- Debt Equity Ratio



• Annexure 7 :: Break-Even Analysis

- Variable Cost & Expenses
- Semi-Variable/Semi-Fixed Expenses
- Profit Volume Ratio (PVR)
- Fixed Expenses / Cost
- **B.E.P**



• Annexure 8 to 11 :: Sensitivity Analysis-Price/Volume

- Resultant N.P.B.T
- Resultant D.S.C.R
- Resultant PV Ratio
- Resultant DER
- Resultant ROI
- Resultant BEP



- Annexure 12 :: Shareholding Pattern and Stake Status
- Equity Capital
- Preference Share Capital
- Annexure 13 :: Quantitative Details-Output/Sales/Stocks
- Determined Capacity P.A of Products/Services
- Achievable Efficiency/Yield % of Products/Services/Items
- Net Usable Load/Capacity of Products/Services/Items
- Expected Sales/ Revenue/ Income of Products/ Services/ Items



Annexure 14 :: Product wise Domestic Sales
 Realisation

- Annexure 15 :: Total Raw Material Cost
- Annexure 16 :: Raw Material Cost per unit
- Annexure 17 :: Total Lab & ETP Chemical Cost
- Annexure 18 :: Consumables, Store etc.
 - Annexure 19 :: Packing Material Cost
- Annexure 20 :: Packing Material Cost Per Unit



Annexure 21 •••

::

::

•••

::

- Annexure 22 •••
- Annexure 23
- Annexure 24 •••
- Annexure 25
- Annexure 26
- Annexure 27
- Annexure 28 •••

- **Employees Expenses**
 - **Fuel Expenses**
 - **Power/Electricity Expenses**
 - **Royalty & Other Charges**
 - **Repairs & Maintenance Expenses**
 - **Other Manufacturing Expenses**
 - **Administration Expenses**
- **Selling Expenses**



• Annexure 29 :: Depreciation Charges – as per Books (Total)

• Annexure 30 :: Depreciation Charges – as per Books (P & M)

- Annexure 31 :: Depreciation Charges as per IT Act WDV (Total)
- Annexure 32 :: Depreciation Charges as per IT Act WDV (P & M)
- Annexure 33 :: Interest and Repayment Term Loans
- Annexure 34 :: Tax on Profits
- Annexure 35 :: Projected Pay-Back Period and IRR



Reasons for Buying our Report:

• This report helps you to identify a profitable project for investing or diversifying into by throwing light to crucial areas like industry size, market potential of the product and reasons for investing in the product

- This report provides vital information on the product like it's characteristics and segmentation
- This report helps you market and place the product correctly by

identifying the target customer group of the product



• This report helps you understand the viability of the project by disclosing details like machinery required, project costs and snapshot of other project financials

- The report provides a glimpse of government regulations applicable on the industry
- The report provides forecasts of key parameters which helps to anticipate the industry performance and make sound business decisions





• Our research reports broadly cover Indian markets, present analysis,

outlook and forecast for a period of five years.

- The market forecasts are developed on the basis of secondary research and are cross-validated through interactions with the industry players
- We use reliable sources of information and databases. And information from such sources is processed by us and included in the report



Scope of the Report

The report titled "Market Survey cum Detailed Techno Economic Feasibility Report on Mink Blankets." provides an insight into Mink Blankets market in India with focus on uses and applications, Manufacturing Process, Process Flow Sheets, Plant Layout and Project Financials of Mink Blankets project. The report assesses the market sizing and growth of the Indian Mink Blankets Industry. While expanding a current business or while venturing into new business, entrepreneurs are often faced with the dilemma of zeroing in on a suitable product/line. And before diversifying/venturing into any product, they wish to study the following aspects of the identified product:



- Good Present/Future Demand
- Export-Import Market Potential
- Raw Material & Manpower Availability
- Project Costs and Payback Period

We at NPCS, through our reliable expertise in the project consultancy and market research field, have demystified the situation by putting forward the emerging business opportunity in the Mink Blankets sector in India along with its business prospects. Through this report we have identified Mink Blankets project as a lucrative investment avenue.



Tags

#Mink_Blankets_Manufacturing_Plant,
#Mink_Blanket_Manufacturing,
Mink Blanket Manufacturing
Process, Manufacture of Blankets in a Factory, Project Profile on Blanket
Producing Plant, Blanket Factory, #Mink_Blankets_Manufacturing_Business,
Blanket Manufacture, Production of Mink Blanket, How Blankets are made?
Manufacturing of Blankets, Blanket Production, Mink Blanket Manufacture
in India, Mink Blankets Manufacturing Unit,
#Textile_and_Mink_Blanket_Manufacturing_Unit,

#Project_Report_on_Mink_Blankets_Manufacturing_Industry, Detailed Project Report on Blankets Manufacturing Business, Project Report on Mink Blankets Manufacturing, Pre-Investment Feasibility Study on Mink Blankets Manufacturing, Techno-Economic feasibility study on Blankets Manufacturing Business,

#Feasibility_report_on_Blankets_Manufacturing_Business, Free Project Profile on Mink Blankets Manufacturing, Project profile on Blankets Manufacturing Business, Download free project profile on Blankets Manufacturing Business, #Blanket_Manufacturing_Industry, Blanket Industry, Acrylic Blanket, #Acrylic_Mink_Blankets_Manufacture, Starting a Blankets Business, How to Start Blankets Manufacturing Business, How to Start a Blanket Business?



Niir Project Consultancy Services (NPCS) can provide Detailed Project Report on **Mink Blankets Manufacturing Industry**. **Production of Soft Mink Blanket**. **Start a Blanket Business**

See more https://goo.gl/JfMe1E





www.entrepreneurindia.co



Take a look at Niir Project Consultancy Services on #Street View https://goo.gl/VstWkd

Locate us on

Google Maps

https://goo.gl/maps/BKkUtq9gevT2



OUR CLIENTS

Our inexhaustible Client list includes public-sector companies, Corporate Houses, Government undertaking, individual entrepreneurs, NRI, Foreign investors, non-profit organizations and educational institutions from all parts of the World. The list is just a glimpse of our esteemed & satisfied Clients.

Click here to take a look https://goo.gl/G3ICjV



Free Instant Online Project

Identification and Selection Service

Our Team has simplified the process for you by providing a "Free Instant Online Project Identification & Selection" search facility to identify projects based on multiple search parameters related to project costs namely: Plant & Machinery Cost, Total Capital Investment, Cost of the project, Rate of Return% (ROR) and Break Even Point % (BEP). You can sort the projects on the basis of mentioned pointers and identify a suitable project matching your investment requisites......<u>Read more</u>



Download Complete List of Project

Reports:

Detailed Project Reports

NPCS is manned by engineers, planners, specialists, financial experts, economic analysts and design specialists with extensive experience in the related industries.

Our Market Survey cum Detailed Techno Economic Feasibility Report provides an insight of market in India. The report assesses the market sizing and growth of the Industry. While expanding a current business or while venturing into new business, entrepreneurs are often faced with the dilemma of zeroing in on a suitable product/line.



And before diversifying/venturing into any product, they wish to study the following aspects of the identified product:

- Good Present/Future Demand
- Export-Import Market Potential
- Raw Material & Manpower Availability
- Project Costs and Payback Period

The detailed project report covers all aspect of business, from analyzing the market, confirming availability of various necessities such as Manufacturing Plant, Detailed Project Report, Profile, Business Plan, Industry Trends, Market Research, Survey, Manufacturing Process, Machinery, Raw Materials, Feasibility Study, Investment Opportunities, Cost and Revenue, Plant Economics, Production Schedule,



Working Capital Requirement, uses and applications, Plant Layout, Project Financials, Process Flow Sheet, Cost of Project, Projected Balance Sheets, Profitability Ratios, Break Even Analysis. The DPR (Detailed Project Report) is formulated by highly accomplished and experienced consultants and the market research and analysis are supported by a panel of experts and digitalized data bank.

We at NPCS, through our reliable expertise in the project consultancy and market research field, have demystified the situation by putting forward the emerging business opportunity in India along with its business prospects......<u>Read more</u>



Contact us

NIIR PROJECT CONSULTANCY SERVICES

- 106-E, Kamla Nagar, Opp. Spark Mall,
- New Delhi-110007, India.
- Email: <u>npcs.ei@gmail.com</u> , <u>info@entrepreneurindia.co</u>
- Tel: +91-11-23843955, 23845654, 23845886, 8800733955
- Mobile: +91-9811043595
- Fax: +91-11-23845886
- Website : <u>www.entrepreneurindia.co</u> , <u>www.niir.org</u>
- Take a look at NIIR PROJECT CONSULTANCY SERVICES on #StreetView

https://goo.gl/VstWkd





An ISO 9001:2015 Company



Who are we?

- One of the leading reliable names in industrial world for providing the most comprehensive technical consulting services
- We adopt a systematic approach to provide the strong fundamental support needed for the effective delivery of services to our Clients' in India & abroad



We at NPCS want to grow with you by providing solutions scale to suit your new operations and help you reduce risk and give a high return on application investments. We have successfully achieved top-notch quality standards with a high level of customer appreciation resulting in long lasting relation and large amount of referral work through technological breakthrough and innovative concepts. A large number of our Indian, Overseas and NRI Clients have appreciated our expertise for excellence which speaks volumes about our commitment and dedication to every client's success.



We bring deep, functional expertise, but are known for our holistic perspective: we capture value across boundaries and between the silos of any organization. We have proven a multiplier effect from optimizing the sum of the parts, not just the individual pieces. We actively encourage a culture of innovation, which facilitates the development of new technologies and ensures a high quality product.



What do we offer?

- Project Identification
- Detailed Project Reports/Pre-feasibility Reports
- Market Research Reports
- Business Plan
- Technology Books and Directory
- Industry Trend
- Databases on CD-ROM
- Laboratory Testing Services
- Turnkey Project Consultancy/Solutions
- Entrepreneur India (An Industrial Monthly Journal)



How are we different ?

- We have two decades long experience in project consultancy and market research field
- We empower our customers with the prerequisite know-how to take sound business decisions
- We help catalyze business growth by providing distinctive and profound market analysis
- We serve a wide array of customers, from individual entrepreneurs to Corporations and Foreign Investors
- We use authentic & reliable sources to ensure business precision



Our Approach

Requirement collection

Thorough analysis of the project

Economic feasibility study of the Project

Market potential survey/research

Report Compilation



Contact us

NIIR PROJECT CONSULTANCY SERVICES

106-E, Kamla Nagar, Opp. Spark Mall,

New Delhi-110007, India.

Email: <u>npcs.ei@gmail.com</u> , <u>info@entrepreneurindia.co</u>

Tel: +91-11-23843955, 23845654, 23845886, 8800733955

Mobile: +91-9811043595

Fax: +91-11-23845886


Website : <u>www.entrepreneurindia.co</u> , <u>www.niir.org</u>

Take a look at NIIR PROJECT CONSULTANCY SERVICES on #StreetView

https://goo.gl/VstWkd











For more information, visit us at: <u>www.niir.org</u> <u>www.entrepreneurindia.co</u>

